





FOR DEMANDING SECTIONING AND GRINDING PROCESSES

FULLY AUTOMATIC PRECISION CUT-OFF MACHINE



THE FIRST CHOICE FOR PRECISE SECTIONING

QUALITY ASSURANCE IN MATERIALOGRAPHY STARTS WITH AN EXCELLENT CUT

For over 20 years, QATM's innovative precision cut-off machines have been setting new standards and benchmarks in materialographic sample preparation. What makes our cut-off machines so special? We design and develop machines that put precision and quality first. With the Qcut 200 A as the follow-up model to the Brilliant 220, we have now further developed the popular model in the 4th generation. The Qcut 200 A remains unique on the market with its conceptual design of a large cut-off machine in table format.

QCUT 200 A

- I In 4th generation: fully automatic precision axes with backlash free bearings
- I New cooling system with approx. 25% higher flow rate than comparable machines which reduces the cut-off wheel wear by up to 15%
- I Unique in class: automatic cleaning of the cut-off chamber
- I Improved precision grinding for target preparation
- I Simplified cut-off wheel change
- I New modular adaptable sample rotation



Qcut 200 A

The Qcut 200 A is a precision cut-off machine with up to 3 automatic axes for use with cut-off wheels up to 203 mm / 8" in size.

The Qcut 200 A is a compact, precision cut-off machine that offers the highest possible flexibility and use of space, with up to three automatic axes (X, Y, Z) and numerous sectioning functions. Thanks to its modular design, the Qcut 200 A can be optimally equipped with numerous options and suitable clamping tools.



HIGHEST DEMANDS ON SAFETY

Due to the enabling switch, the machine can only be positioned via the two-hand control when the door is open. This eliminates the risk of crushing for the machine operator.



INTUITIVE AND SIMPLE OPERATION

The large 7" touch display is ergonomically arranged and easy to operate via the user-friendly software. The joystick ensures comfortable movement of the automatic axes.



INTELLIGENT COMPONENT DETECTION

In addition to the proven automatic component detection, the machine also has a new type of exit detection (auto-stop function). Thus, the start and end points of the sectioning process are automatically detected and process times are shortened.



FLOW MONITORING

Via the optional flow monitoring, constant cooling can be ensured when cutting sensitive samples with long sectioning processes. The sectioning process is automatically interrupted when a critical threshold value is reached.



AUTOMATIC CLEANING FUNCTION

The machine is cleaned fully automatically via the spiral nozzles in the cut-off chamber. Cleaning can be switched on individually and, if required, starts automatically after each cut-off. For a clear view, it can also be switched on during cut-off operation.

OPTIMIZED COOLING

REDUCED CUT-OFF WHEEL WEAR

The new bar cooling system provides improved cooling during the sectioning process. This reduces deformation and heat input at the specimen surface.

REDESIGN YOUR WORK PROCESSES WITH THE QCUT 200 A

APPLICATION EXAMPLES



COMPLEX SEGMENT CUTS

To investigate the hardness profile on the tooth flanks of a twist drill, a cut-off section perpendicular to the flank is required. The new Qtool 40 and 60 clamping devices can be precisely adjusted for angular cuts using the Easy-clamping base S rotary function.



Qtool 60 adapted to Easy-clamping base S with rotary function



THIN-WALLED COMPONENTS (BATTERIES)

For the inspection of thin-walled components with pressed connections, such as battery housings, a finely tuned clamping force is required. The new **Qtool 40 S** has a threaded spindle to dose the clamping force.



Qtool 40 S with Easy-clamping base S



THIN SECTION TECHNOLOGY

Thin sectioning can be used to analyze the crystal structure of ceramics. The new vacuum clamping unit holds the glass slide with the glued-on ceramic in position without slipping.



Vacuum clamping unit with Easy-clamping base S and Easy Adaption vertical



TECHNOLOGY

With the new vacuum clamping unit, glass slides for thin sections can be fixed easily and without slipping.

WORK AREA LIGHTING

I New powerful LED machine illumination

CUT-OFF WHEEL LOCK

- I Simplified cut-off wheel change via locking function
- I With integrated lubrication option

LINE LASER

- I For exact component part positioning before cutting
- I Included as standard

ERGONOMIC CONTROL PANEL

- I Large 7" TFT touch display
- I Joystick for manual operation

MANUAL CLEANING

I Cleaning nozzle in direct access

ROBUST MACHINE BODY AND SLIDING DOOR

- I Optimized drainage of the coolant in the cut-off chamber
- I Drip-free access to the cut-off chamber through sliding door

SSORIES LARGE MACHINE TABLE

I Clamping possibility individually expandable with turning device or further clamping devices

GATA BRADE

- I Axes can be positioned backlash-free
- I Easy grooves for simple mounting of QATM clamping devices
- I T-slots 8 mm for individual clamping devices
- Max. W x H: 300 mm x 210 mm

CENTRIFUGAL SEPARATOR

I Effective removal of coolant mist from the sectioning process

CUT-OFF CHAMBER FLUSHING

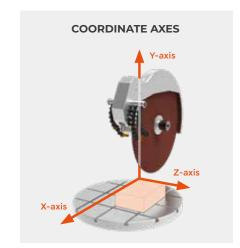
I Automatic cleaning of the cut-off chamber

DRESSING DEVICE

- I For sharpening diamond cut-off and grinding wheels
- I Can be operated manually from the outside

SIDE CHANNEL OPENING

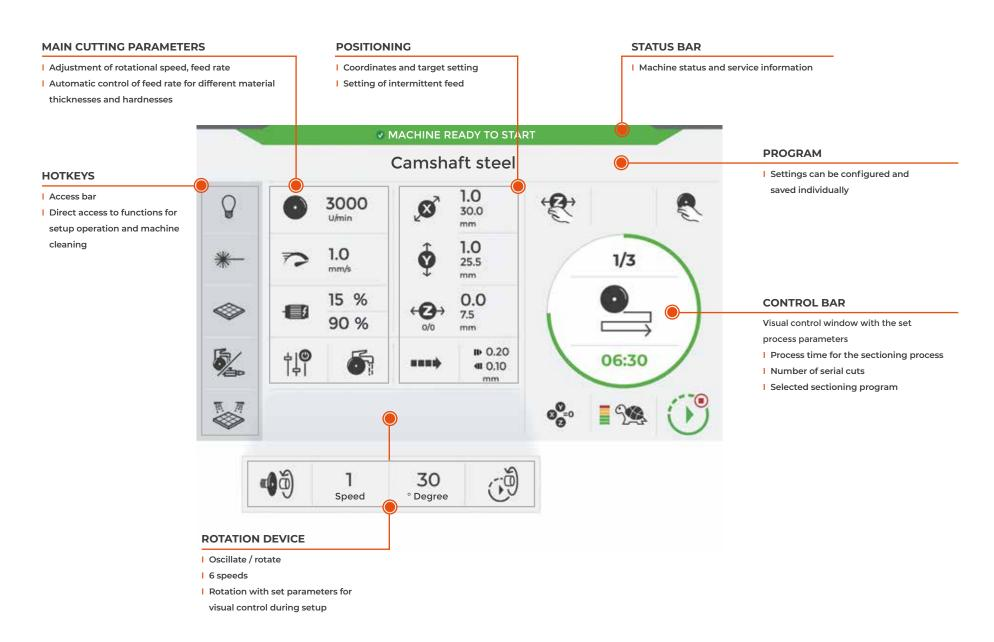
I Feeding of long bar material



ACCESSORIES

EVERYTHING IN VIEW

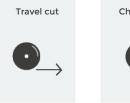
INTUITIVE OPERATING CONCEPT



EXTENSIVE SECTIONING PROGRAMS

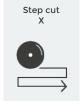
Depending on the geometry of the component, the travel or chop cut is used to minimize the contact area between the component and the cut-off wheel. The step cut functions separate the workpiece layer by layer and optimize the angle of action for a material friendly cut. They are therefore particularly suitable for solid material.

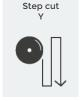
CUT TYPE SELECTION













ACCESSORIES


CLAMPING TOOLS

A wide range of clamping tools is available for the Qcut 200 A. Using the Easy clamping system, they can be simple and securely fastened to the table with just one screw. This makes the tedious fixing of the clamping tools in the T-slots of the table unnecessary. The Easy clamping system is an innovative addition with a great impact on everyday work.






EASY-CLAMPING BASE S WITH ROTARY FUNCTION EASY-CLAMPING BASE S WITH QTOOL 40 S + EASY ADAPTION (VERTICAL)



QTOOL 40



FOR ENVIRONMENTALLY FRIENDLY FILTRATION OF THE COOLANT

RECIRCULATION COOLING SYSTEMS

Optimum cooling is essential during sectioning. Strong heat generation during the sectioning process damages the specimen and increases the wear of the cut-off wheel. The cooling and corrosion protection agent dissipates the heat and simultaneously removes the chips from the cut-off chamber.



15L RECIRCULATION COOLING SYSTEM

- I Portable system with filter cartridge and lid
- I Small footprint required
- I Easy to integrate into existing laboratory furniture
- I Two-chamber system for filtration

45L RECIRCULATION COOLING SYSTEM (MOBILE)

- I Mobile unit with inlet strainer, filter bag and overflow
- I Can be placed under a lab bench or floor-to-ceiling cabinet
- I Expandable with optional pump module for cut-off chamber flushing
- I Two-chamber system for filtration with removable separating slide

45L RECIRCULATION COOLING SYSTEM (SYSTEM LABORATORY)

- I Mobile unit with retractable mechanism
- Can be conveniently integrated into
 QATM system laboratory cabinets and
 cabinets with undershelves
- I Expandable with optional pump module for cut-off chamber flushing
- I Inlet strainer, filter bag and overflow
- I Two-chamber system for filtration with removable separating slide

FOR ALL STEPS OF THE MATERIALOGRAPHIC SAMPLE PREPARATION

QPREP CONSUMABLES

High-quality cut-off wheels are available for selection for the various applications. Using an optimal cut-off wheel results in very fine surface finishes after sectioning and shortens the preparation procedure.

QPREP aluminum oxide cut-off wheels

- I The resin bond enables timely breaking out of blunt abrasive particles during the sectioning process
- I For sectioning medium-hard and case-hardened material (e.g. mild steel and cast materials)

QPREP diamond precision cut-off wheels

- I Diamond as an abrasive enables sectioning of hard materials without smearing
- I The dressing function of the Qcut 200 A ensures that the diamonds always maintain maximum cutting performance

QPREP CBN - Precision cut-off wheels

- I The cubic boron nitride CBN cut-off wheels are particularly suitable for composite as well as tough materials
- I Cuts hard material without smearing



Further information on our consumables and other products can be accessed via the QR code.







TECHNICAL DATA

Qcut 200 A

Cut-off wheel	Ø 203 mm / 8"
Max. sample size	Ø75 mm
Wheel flange size	Ø 12.7 mm
X-axis (travel cut) automatic	210 mm
Y-axis (chop cut) automatic	80 mm
Z-axis automatic	80 mm
Precision Z-axis	0.005 mm
Min. cross feed Z-axis	0.001 mm
Table (with Z-axis)	300 x 210 mm (280 X 210 mm)
T-slot	8 mm
Speed	300-5000 U/min
Drive power (main drive)	0.75 kW (S1)
Connection power	2.2 kVA
WxHxD	725 x 535 x 675 mm
Weight	approx. 82 kg



ATM Qness GmbH

Emil-Reinert-Str. 2 57636 Mammelzen Germany

Phone: +49 2681 9539 0 Fax: +49 2681 9539 27

PREMIUM QUALITY

info@qatm.com www.qatm.com

ATM Qness GmbH

Reitbauernweg 26 5440 Golling Austria

Phone: +43 6244 34393 Fax: +43 6244 34393 30





VERDER Scientific

VERDER SCIENTIFIC

ENABLING PROGRESS.

Under the roof of VERDER SCIENTIFIC we support thousands of customers worldwide in realizing the ambition we share.

As their technology partner behind the scenes, we deliver the solutions they need to make progress and to improve the everyday lives of countless people. Together, we make the world a healthier, safer and more sustainable place.

